

Mod. FEX

Double Stage Low-Medium Pressure Self-Driven Regulators

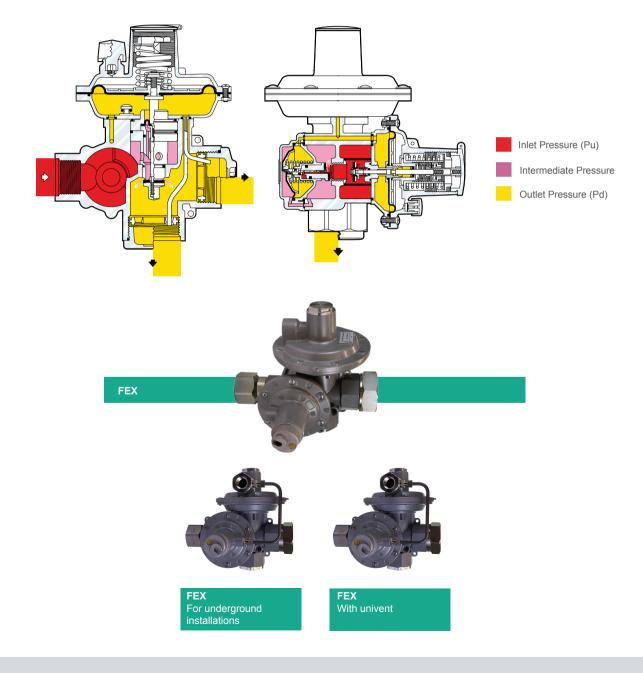
FEX REGULATORS

The FEX series of two-stage self-driven spring loaded regulators are widely used in both commercial and industrial installations using natural gas, LPG and other non-corrosive gases.

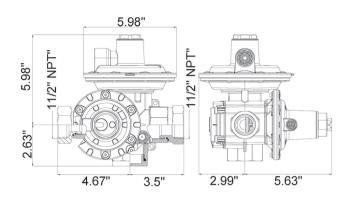
They are designed for direct installation to a gas meter and for use in general pipeline work. They can be mounted in any position provided the vent is protected from weather. When the installation is in an enclosed area, the internal relief vent can be piped outside.

A balanced, two-stage regulator results in accurate regulation and high operational reliability.

The regulators are manufactured according to UNI 8827 and ANSI B109 standards.







DIMENSIONS

Materials

Body - Aluminum Al GD-AlSi12 - EN AB 46100 Cover - Aluminum Al GD-AlSi12 - EN AB 46100

External treatments

2nd stage body and cover sandblasting + phosphating + baked on epoxy polyurethane powder paint. 1st stage and shut-off device cover coating

Weight

6.4 lbs.

MAIN FEATURES

- Inlet pressure range: bpu: 4.35 125 PSIG
- Max allowable pressure: PS: 125 PSIG Outlet pressure range Wd: BP: 5.2 - 40.1" W.C.
 MP: 40.1" W.C. - 5 PSIG
- Over pressure shut off setting range: Wd OPSO BP 12.8 - 64.3" W.C.
 Wd OPSO MP 62.2 - 180.8" W.C.
- Under pressure shut-off setting range: Wd UPSO 2.4 - 32.1" W.C.
 Wd UPSO MP 32.1 - 80.3" W.C.
- Accuracy class: AC 5/10%
- Lock up pressure class: SG 30% Max
- Temperature class 2: -68°F +140°F

SAFETY DEVICES AND ACCESSORIES

- Built-in 100 µm inlet filter with an area of 1.55 inch
- Over pressure shut-off device (OPSO)
- Under pressure shut-off device (UPSO)
- Excess flow valve
- Internal token internal relief valve (IRV)
- Safety shut-off device for lack of feeding (UPSO)
- Manual reset of safety shutoff device only

LPG flow rate: multiply the value in the table x 0.63 **Air flow rate:** multiply the value in the table x 0.77

MODEL	NOMINAL CAPACITY	REQUIRED MINIMUM INLET PRESSURE BAR (PSI)
FEXF	1,765 SCFH	Outlet Pressure + 7.25
FEX	2,648 SCFH	Outlet Pressure + 7.25
FEXS	3,500 SCFH	Outlet Pressure + 7.25

Pietro Fiorentini Solutions



Gas Meters



GOVERNORS




Solenoid Valves



EQUIPMENT CONTROLS COMPANY

Ph: 800.554.1036 www.equipmentcontrols.com





The data is not binding. We reserve the right to make changes without prior notice.